

# **Visual Communications Business Strategy**

October 11, 2016 Seiko Epson Corporation

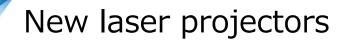
©SEIKO EPSON CORPORATION 2016. All rights reserved.





- 1. Still Driving the Projector Market
- 2. Vision for the Future of Visual Communications
- 3. Epson's Projector Business Strengths
- 4. The Projector Market and Epson's Status
- 5. Growth Initiatives
- 6. Financial Targets















**EB-L1505U** 12,000 lm



**EB-L25000U** 25,000 lm

2



# Still Driving the Projector Market



### Epson Projectors that Popularized Presentations



The **VPJ-700**, a pioneering 3LCD projector



The ELP-3000, the projector that pioneered the projector market



Developed the projector market, and made presentations a part of business culture

### Advantages of Projectors

- ♦ Ability to flexibly render images
  - Adjust to any screen size
  - Project images of any shape (aspect ratio)
  - Project on almost any surface
  - High mobility and installation flexibility



 The bigger the screen, the greater the energy efficiency advantage



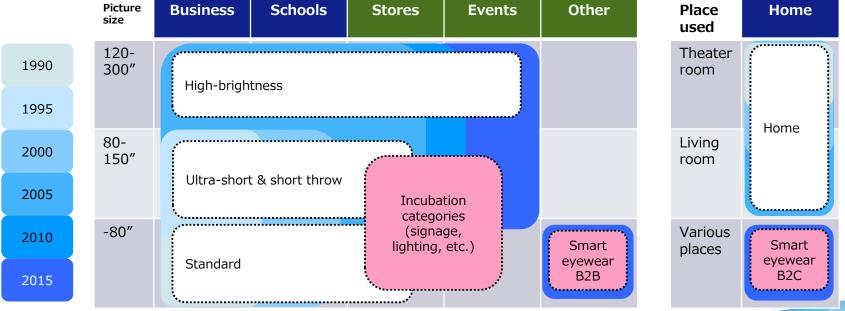




### Visual Communications Business Segments

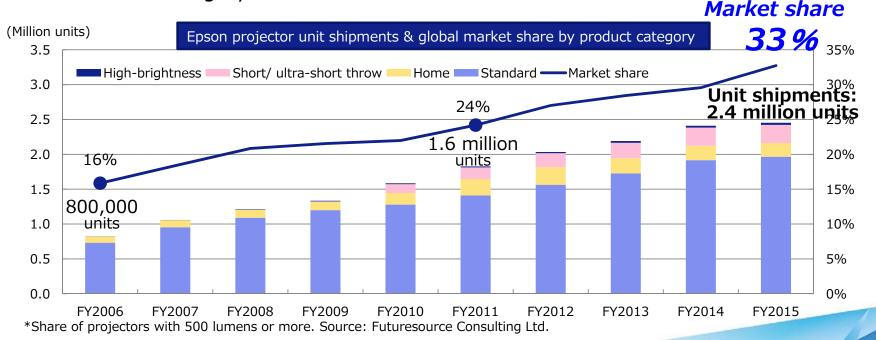


- Uses expanded as performance increased
  - First half of the 1990s: VGA, 300 lm Today: SVGA, 3,000 lm to WUXGA, 25,000 lm
- Reinforced the product portfolio as the market expanded



### Epson Projector Unit Shipments and Share

- Cumulative unit shipments: 20 million + units (as of the end of August 2016)
  - > Annual unit shipments continue to expand
  - For the past few years we have strategically expanded ultra-short and short throw category







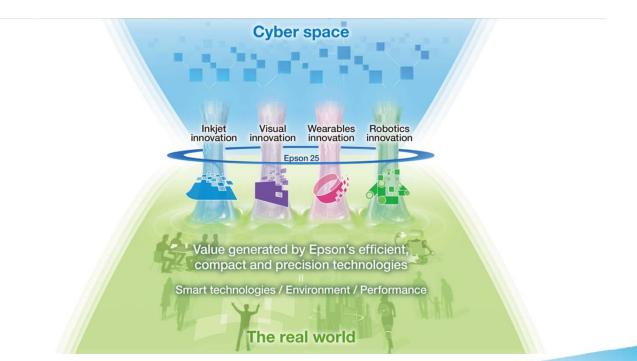
### Vision for the Future of Visual Communications



### Epson 25 Corporate Vision



Creating a new connected age of people, things and information with efficient, compact and precision technologies.



### Epson 25 Corporate Vision: Visual Innovation



Refine original microdisplay and projection technologies, and create outstanding visual experiences and a natural visual communications environment for every aspect of business and lifestyles.





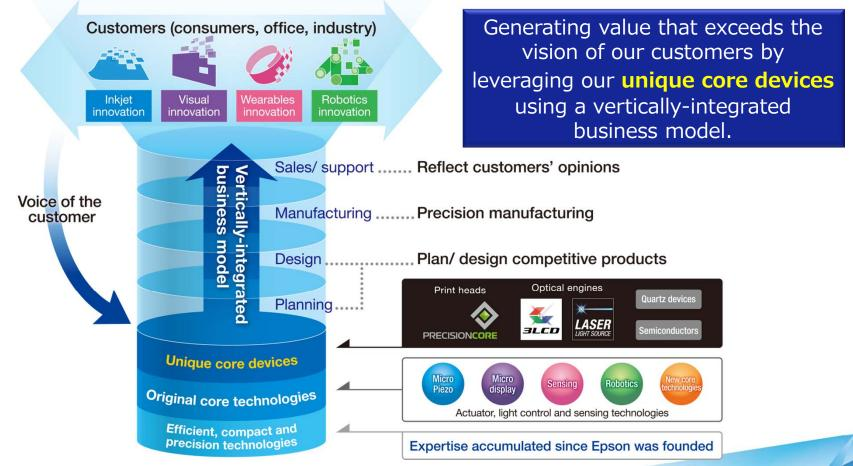
# Epson's Projector Business Strengths



### Epson's Vertically Integrated Business Model



12



Epson's Core Technologies and Core Devices for Projectors EPSON

◆ Core technologies & core devices for gorgeous images

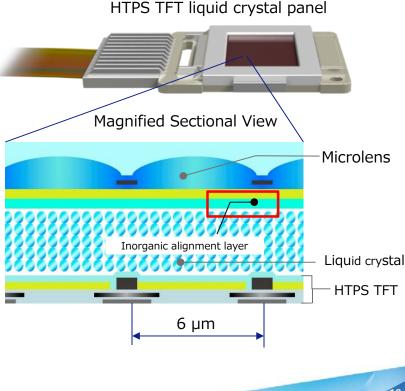
# High-Temperature Polysilicon ("HTPS") TFT liquid crystal panels

- High resolution
  - ✓ e.g. 1920 x 1080 pixels on 0.61" (~1.5 cm) diagonal panel
- High optical efficiency
- Long lifespan
  - ✓ Inorganic alignment layer for high environmental resistance
- Epson-produced for stable quality



# **3LCD** system optical design engineering & manufacturing technology

- Optical component unit development capability
- Optimum combinations
- Miniaturization & energy efficiency

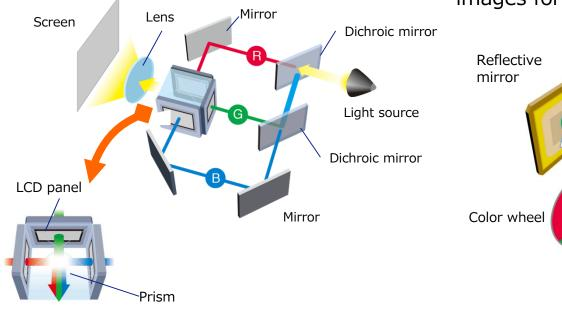


### How Epson Projectors Work



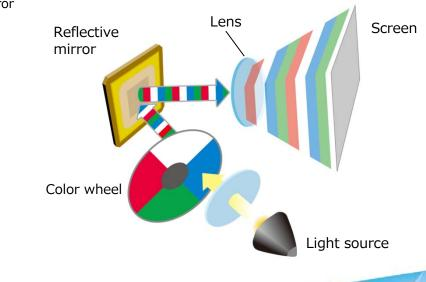
### 3LCD, 3-chip optical engine

# The 3 primary colors (RGB) are combined and projected on a screen



### Other major projection system

RGB are displayed sequentially and combined with black-and-white images for a certain amount of time



### Advantages of Epson Projectors




### Brighter, sharper, more natural-looking images than competing technology

3LCD, 3-chip optical engine





Images using the same effective white brightness



Artificially created image

Brightness

- Colors up to 3X brighter<sup>\*1</sup>
- ♦ Gamut
  - Up to 3X wider color gamut, with excellent color reproduction & gradations<sup>\*2</sup>
- Movie support
  - Smooth playback of even fastmoving images.
     No color breakup.

Note: The gamut volumes of these 3LCD projectors and other major projection systems, such as 1-chip DLP, were generated using the brightest mode possible. Volume was measured in 3D in the CIE L\*a\*b\* coordinate space.

\*1 Compared with other major projection system. Color Brightness (Color Light Output) measured in accordance with IDMS 15.4. Color Brightness will vary depending on usage conditions. Leading 3LCD projectors compared to leading 1-chip DLP projectors, based on NPD data for June 2013 through May 2014 and PMA Research data for Q1 through Q3 2013.

\*2 Compared with other major projection system. Gamut volume of leading 3LCD projectors compared to leading 1-chip DLP business and education projectors, based on NPD data for June 2013 through May 2014. Volume is measured in 3D in the CIE L\*a\*b\* coordinate space.

### New Added Value Using Peripheral Technologies



### Innovations in communication using interactive technology

Using tables and other surfaces as interactive displays



Finger touch-enabled interactive functionality

#### **PC-free interactivity**



### High added value with applied camera technology

#### Easy Image Alignment



Auto-correction of picture quality & colors

Maintain high-quality with auto color correction

Camera for auto correction

#### Auto color correction for multiprojector displays



Easily combine multiple images

### **Extensive Lineup**



- Extensive lineup for every size and type of venue
  - > 364 models in 60 series worldwide (as of the end of August 2016)
- Strong trust relationships with customers and sales channels

These are only some of the models in Epson's lineup. Epson products and services vary by region.

Home			Business					
High quality	Standard	Built-in DVD player	Basic	Mobile	Ultra short-throw desktop	Enhanced specs	Wall-mountable ultra-short throw	Bright permanent installation
					-0)			
Education				Large venues and events				
Enhanced specs	Ultra short-throw desktop	Wall-mountable ultra-short throw	Ultra short-throw desktop	Wall-mountable ultra-short throw	EB-L25000U	EB-L1000 Series	EB-Z Series	EB-G7000 Series
	-0)	E)		A A A A A A A A A A A A A A A A A A A				

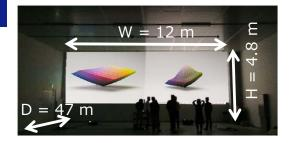
### R&D



- Sustained creation of high-performance projectors from Epson's R&D departments
  - Develop core devices & projectors  $\geq$ 
    - Develop devices-based vision of end-user requirements and product trends
    - Develop projectors that make the most of device characteristics
    - Synergistic effect produced by consolidating in a single location

Expansive communication space Most depts. & personnel consolidated on one floor



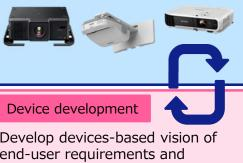


#### Overwhelming lead in number of registered patents\*

No. of registered projector-related patents in Japan & the U.S.							
	Epson	Co. A	Co. B	Co. C	Co. D	Co. E	Co. F
Japan	3,112	1,372	1,241	871	772	537	468
U.S.	1,718	892	907	677	364	241	236



Products make the most of device characteristics



Develop devices-based vision of end-user requirements and product trends



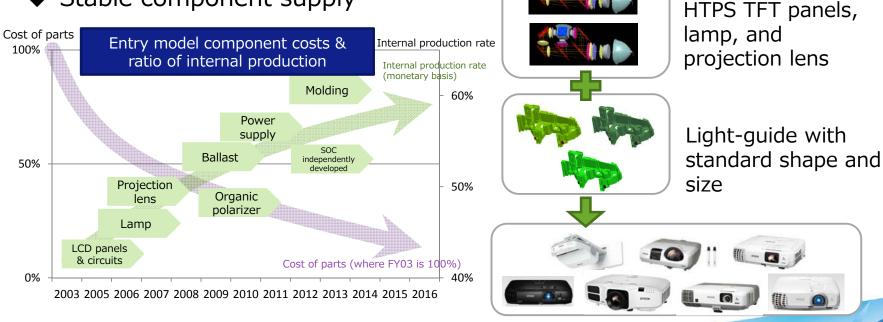
\*Cumulative numbers from 2006 to 2015

### Ability to Meet Cost Targets

- Internal production for increased cost competitiveness
- ◆ Control of stable quality
- ♦ Stable component supply

 Platform standardization among models and generations

Combination of





### **Production Capacity**

- Preparation of production plants to handle mid-term demand growth
  - HTPS TFT panel production in Japan
    ✓ Suwa Minami Plant & Chitose Plant
  - Assembly performed overseas, where there is a strong labor pool
    - $\checkmark$  China (Shenzhen) & the Philippines









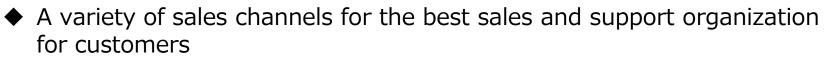


New factory in the Philippines Full-scale operations to start in the spring of 2017

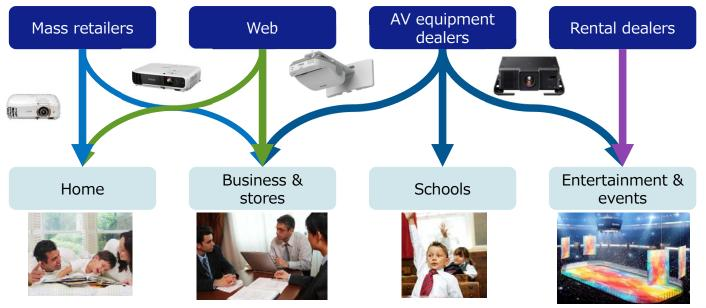
20







- Strong trust relationships with sales channels
- > Earn the No. 1 share with multiple channels in major countries



21

### Service and Support Network

- Worldwide service and support
  - > Provide customer-centric market support network that emphasizes speed
    - ✓ Sales sites around the world
    - ✓ Skilled, low-cost repair service overseas







# The Projector Market and Epson's Status



### Projector Market Environment and Outlook

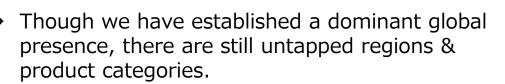


 Projector market will remain steady, with unit shipments synchronized with major sporting events

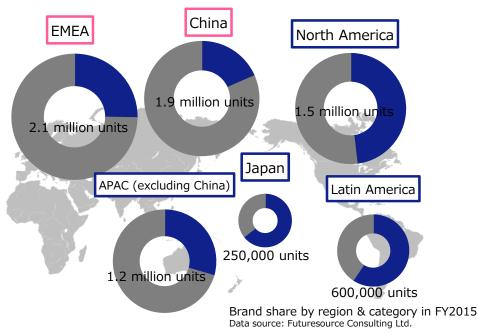
Category	Market size (FY2015)	Outlook		
High brightness*, total	190,000 units 2.3 billion USD	Demand to steadily expand		
Units with 10,000 lm or more	25,000 units 1 billion USD	The launch of competitive models by Epson will further stimulate market expansion		
Ultra-short & short throw		Demand particularly in the education segment will remain steady, but competition from FPDs is expected.		
Standard	7.3 million units 6.5 biillion			
Home	USD	Demand will be steady due to the increase in available content and greater variety in how visual content is enjoyed in the home		

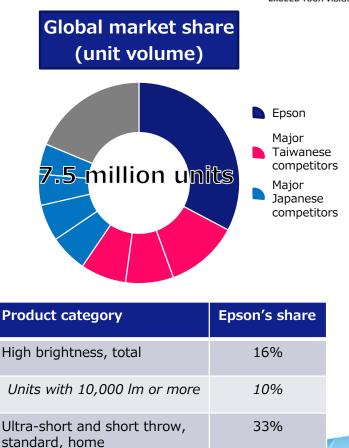
\* High brightness is defined here as a projector that produces at least 5,000 lm and has a replaceable lens. Date: Futuresource Consulting Ltd.

### **Projector Competitive Environment**



 China, EMEA (Europe, the Middle East & Africa) & highbrightness category







### **Growth Initiatives**



### Growth Initiatives



- Refine original microdisplay and projection technologies, and create outstanding visual experiences and a natural visual communications environment for every aspect of business and lifestyles.
  - > Strengthen sales and support for customers in all regions
    - ✓ Sales policies in high potential regions (China, EMEA)
  - Continue to evolve core technologies and devices to expand projector applications
    - ✓ Expand the high-brightness segment primarily by using the new laser light source, and create new markets to achieve mid-term growth.



Sales Policies in High-Potential Regions (China, EMEA)



### China


- > Strengthen development of channels such as AV equipment & rental dealers
- Expand sales of interactive projectors for education
- > Focus sales promotions on rapidly expanding online markets
- EMEA (Europe, the Middle East, & Africa)
  - Further reinforce the sales organization to develop the high-brightness market
  - Build a sales organization in emerging markets (Middle East, etc.) and roll out sales campaigns
  - Raise awareness that 3LCD projectors produce up to 3X brighter colors

Evolve Core Technologies & Devices to Achieve Visual Innovation EPSC

- ♦ HTPS TFT panels
  - ➤ Higher definition
  - Longer lifespan
- Laser light source
  - High brightness
  - Long lifespan
  - Low power consumption



- Gorgeous images
- Brighter, more amazing big displays
  - High-performance, highbrightness projectors
  - Provide images in new spaces
    - Signage, lighting, etc.





- Si-OLED microdisplays
  - Smaller, lighter, higher definition
    - ✓ High image quality for unprecedented AR & VR experiences



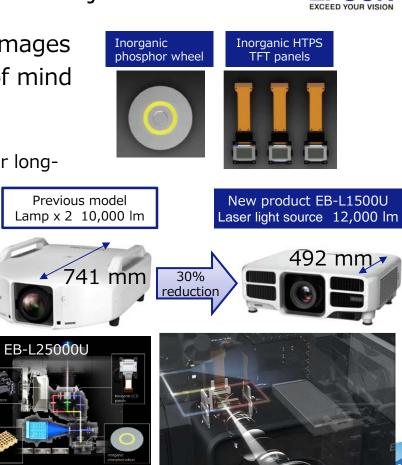
Enable new ways to communicate Smart eyewear





Advantages of High-Brightness Epson Projectors

- Produce amazing, scalable big-screen images
- High investment efficiency and peace of mind for users
  - High-brightness and a long lifespan
    - ✓ Inorganic materials and laser light source for longterm reliability
  - Bright yet compact
    - $\checkmark~$  30% smaller than previous model
  - Bright yet have low power requirement
    - ✓ High energy efficiency
    - ✓ Heat generation controlled
  - Highly robust due to new sealed construction
    - ✓ Dust-proof construction and smoke protection



New Market Creation: Signage and Lighting



- ◆ Projectors for signage and spatial performance, etc.
  - Propose new displays that leverage the advantages of projection technology
    - $\checkmark\,$  Project an endless variety of images anywhere and in any size



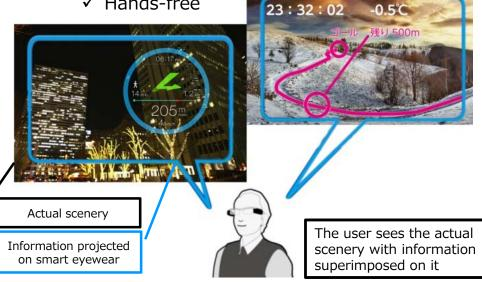
### New Market Creation: Smart Eyewear



 Develop new markets by providing wearable new ways to communicate information

-0.5°C

- Advantages of Epson smart eyewear
  - $\checkmark$  Anytime, anywhere<sup>\*</sup>
  - $\checkmark$  Binocular, see-through lenses
  - ✓ Hands-free





\*Be sure to exercise care when using smart eyewear.

### New Market Creation: Smart Eyewear



 Smart eyewear is uniquely able to form certain markets in the personal, service and industrial fields

Personal

Spread use with new ways to enjoy



Offer a smart tourism experience







Exhibit commentary at museums



Information about works at art museums

#### Industry

Support the development of industry and society



Equipped with Epson's high-precision sensors BT-2000



Use in projector assembly



Images photographed by drones



# **Financial Targets**



### Visual Communications Business Targets



#### ♦ Financial targets

		FY2015 Result	FY2016 Forecast	FY2018 Targets
Revenue		¥184.0 billion	¥173.0 billion	¥200.0 billion
Business profit		¥15.5 billion	¥15.0 billion	Steadily improve profitability while strategically investing
Exchange rates	USD	¥120.14	¥106.00	¥115
	EUR	¥132.58	¥121.00	¥125

### • Key indicators

		FY2015 Result	FY2016 Forecast	FY2018 Targets	
Number of projectors		2.4 million units	Up 4% vs. FY2015	Up 20% vs. FY2015	
Share of high-brightness (10,000 lm or higher) category		10%		Double	
New segments	Smart eyewear	Launch products for industry	Launch OLED products	Smart eyewear is uniquely able to form certain markets in the personal, service & industrial fields	
	Signage & lighting	Aim to contribute under the next mid-range business pla			

